

Cent. Eur. J. Energ. Mater. 2018, 15(3): 456-467; DOI: 10.22211/cejem/92445 Research paper

# Synthesis and Characterization of PolyNIMMO-HTPB-polyNIMMO Triblock Copolymer as a Potential Energetic Binder

## Xiaochuan Wang, Yuanjie Shu<sup>\*</sup>, Xianming Lu, Hongchang Mo, Minghui Xu

Xi'an Modern Chemistry Research Institute, 710065 Xi'an, China E-mail: Syj1204172675@163.com

Abstract: Triblock copolymer polyNIMMO-HTPB-polyNIMMO was synthesized by cationic ring opening polymerization of NIMMO (3-nitratomethyl-3methyloxetane) in the presence of hydroxyl-terminated polybutadiene catalyzed by BF<sub>3</sub>·OEt<sub>2</sub>. The polymer was characterized by FT-IR, <sup>1</sup>H NMR, <sup>13</sup>C NMR spectroscopy, and GPC. DSC was used to investigate the thermal behaviour of the triblock copolymer and its exothermic decomposition peak was found to be at 215 °C. All of the results indicated that the triblock copolymer polyNIMMO-HTPB-polyNIMMO might serve as a potential energetic propellant binder.

**Keywords:** triblock copolymer, cationic ring opening polymerization, polymer, DSC

# **1** Introduction

Hydroxyl-terminated polybutadiene (HTPB) is an oligomer of butadiene terminated at each end with a hydroxyl functional group [1]. As a telechelic polymer, HTPB is a binder with a low  $T_g$  (-75 °C), good transparency, low viscosity, ageing resistance, and wonderful mechanical properties [2]. HTPB has a variety of applications, one of the typical examples being the production of casting elastomer, which is the raw material of tyres. It can also be used in construction, shoe-making, rubbery products, adhesive, casting, waterproofing, racetracks, as well as a modified solvent for rubber and epoxy resin [3-6].

An important application of HTPB is in solid rocket propellants and polymerbonded explosives (PBX). In an HTPB-based plastic-bonded explosive, the HTPB binds the explosive powder into a solid but elastic mass. The elastic mass tends to absorb shock, making the PBX very insensitive to accidental detonation [7, 8]. In solid rocket propellants, the HTPB binds the oxidizing agent and other ingredients together. Cured polyurethane acts as a fuel in such mixtures. HTPB reacts with isocyanates to form three-dimensional network structures [9-11]. The polyurethane network system shows excellent mechanical properties. However, HTPB is inert, reducing the overall energy output.

In recent years, the replacement of HTPB by energetic polymeric binders such as glycidyl azide polymer (GAP) [12], poly[(3-azidomethyl)-3-methyloxetane] (polyAMMO) [13], poly[3,3-bis(azidomethyl)oxetane] (polyBAMO) [14], polyglycidyl nitrate (PGN) [15] and poly[(3-nitratomethyl)-3-methyloxetane] (polyNIMMO) [16] to develop advanced rocket propellants is a new trend. PolyNIMMO is an energetic polymer with high energy output and good compatibility with highly energetic oxidizers.

Although polyNIMMO has a higher  $T_g$  (-30 °C) and it is no better for use as a propellant binder, it improves the burning rate of propellants. Therefore, preparation of a block copolymer of HTPB and polyNIMMO may provide a more suitable energetic propellant binder. Recently, some efforts have been made to balance the energy and mechanical properties of energetic binders. For example, the triblock copolymers GAP-HTPB-GAP, GAP-PEG-GAP, PGN-PCL (polycaprolactone)-PGN and PGN-HTPB-PGN were prepared to improve the mechanical and thermal properties of GAP or PGN [2, 17-20].

Herein we describe an attempt to synthesize a novel energetic propellant binder, polyNIMMO-HTPB-polyNIMMO, based on HTPB and polyNIMMO.

## 2 Experimental

#### 2.1 Materials

Hydroxyl-terminated polybutadiene (average  $M_n \sim 5900$  by GPC) was obtained from the Liming Research Institute of Chemical Industry (Luoyang, Henan Province, China). NIMMO was prepared based on a reported method [21]. Borontrifluoride etherate (BF<sub>3</sub>·OEt<sub>2</sub>) and dichloromethane were obtained from the Xi'an Chemical Reagents Factory (Xi'an, Shaanxi Province, China).

#### 2.2 Characterization methods

FT-IR spectra were measured with a Bruker Tensor 27 instrument (KBr pellets) with a resolution of 4 cm<sup>-1</sup> in the range 400-4000 cm<sup>-1</sup>. <sup>1</sup>H NMR and <sup>13</sup>C NMR spectra were recorded with a Bruker 500 MHz instrument using CDCl<sub>3</sub> as

a solvent. GPC was conducted using a Waters GPC instrument equipped with four Ultrastyragel columns (10 nm, 50 nm, 100 nm and 1000 nm), a refractive index detector and a Datamodule 730. Tetrahydrofuran was used as the mobile phase at a flow rate of 0.8 mL·min<sup>-1</sup> through the columns at 30 °C. A series of PS standards were used to generate a GPC calibration curve. DSC analyses were conducted with a TA Instruments DSC Q1000 to thermally characterize the samples using a heating/cooling rate of 10 °C·min<sup>-1</sup>.

#### 2.3 Synthesis of polyNIMMO-HTPB-polyNIMMO

Moisture-free HTPB (10 g) in  $CH_2Cl_2$  (20 mL) was placed at 25 °C in a 100 mL three-necked round-bottomed flask fitted with a  $CaCl_2$  guard-tube and nitrogen inlet.  $BF_3 \cdot OEt_2$  (0.5 mL) was then added to the flask and stirred for 30 min. NIMMO (5.72 g) in  $CH_2Cl_2$  (20 mL) was added dropwise to the stirred solution over a period of 2 h and the reaction was continued at 25 °C for 48 h. The solvent and unreacted monomers were removed by vacuum distillation. The molecular weight distribution and the composition of the synthesized copolymer were determined using GPC and NMR. Optimization of the parameters which affect the synthesis of the tri-block copolymer is summarized in Table 1. To investigate the effect of the monomer concentration on the tri-block copolymer length the feed ratio of NIMMO to HTPB was increased.

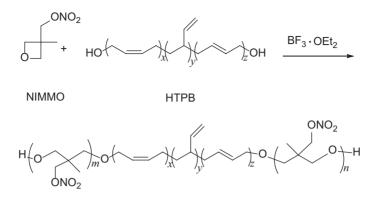
Entry	HTPB [g]	BF <sub>3</sub> ·OEt <sub>2</sub> [mL]	NIMMO [g]	Solvent	$M_n$ [g/mol]
1	10	0.5	5.72	$CH_2Cl_2$	9100
2	10	0.5	11.44	$CH_2Cl_2$	12500
3	10	1.0	5.72	$CH_2Cl_2$	8900
4	10	0.5	5.72	CHCl <sub>3</sub>	9000
5	10	0.5	5.72	C <sub>6</sub> H <sub>5</sub> CH <sub>3</sub>	6700

 Table 1.
 Optimization of the synthesis of polyNIMMO-HTPB-polyNIMMO

# **3** Results and Discussion

## 3.1 Characterization of polyNIMMO-HTPB-polyNIMMO

The polyNIMMO-HTPB-polyNIMMO was synthesized by cationic ring opening polymerization of NIMMO with HTPB as initiator and BF<sub>3</sub>·OEt<sub>2</sub> as catalyst.



polyNIMMO-HTPB-polyNIMMO

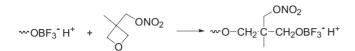
Like ethylene glycol, 1,4-butanediol, and other low molecular weight diols, HTPB and poly(ethylene glycol)s also effectively serve as co-initiators in the ring-opening polymerization of NIMMO in the presence of BF<sub>3</sub>·OEt<sub>2</sub>, to form triblock copolymers of HTPB and polyNIMMO following the activated monomer mechanism [22].

The reaction is sensitive to moisture, so the material should be completely dried. HTPB acts as initiator and attacks the NIMMO epoxy ring while  $BF_3 \cdot OEt_2$  activates the ring. After opening the epoxy ring, another NIMMO monomer is involved in the copolymerization reaction and becomes attached to the polymer chain. The reaction is continued until all NIMMO monomers have been consumed. The polymers obtained in this process have HTPB blocks in the center of the chain and polyNIMMO blocks on both ends.

NIMMO Polymerization:

Activated monomer Initiation:

 $\cdots$ OH (from HTPB) + BF<sub>3</sub>·OEt<sub>2</sub>  $\longrightarrow$   $\cdots$ OBF<sub>3</sub>·H<sup>+</sup> + OEt<sub>2</sub>



Propagation:

$$\sim O^{-}CH_{2}^{-}C^{-}CH_{2}OBF_{3}^{-}H^{+} + (n-1) \xrightarrow{ONO_{2}} \sim O^{-}(CH_{2}^{-}C^{-}CH_{2}O) \xrightarrow{ONO_{2}} CH_{2}^{-}C^{-}CH_{2}OBF_{3}^{-}H^{+}$$

Termination:

$$\sim O\left(CH_2 \cdot C - CH_2 O\right) CH_2 - CH_2 OBF_3 - H^+ - H_2 O \right) \sim O\left(CH_2 \cdot C - CH_2 O\right) CH_2 - CH_2 OBF_3 - H^+ - H_2 O \right) \sim O\left(CH_2 \cdot C - CH_2 O\right) - CH_2 - CH_2 OBF_3 - H^+ - H_2 O \right)$$

#### Figure 1. FT-IR spectra of pure HTPB, NIMMO, and polyNIMMO-HTPBpolyNIMMO

Figure 1 shows the FT-IR spectra of pure HTPB, NIMMO, and polyNIMMO-HTPB-polyNIMMO. In the FT-IR spectrum of NIMMO, the symmetric and unsymmetric stretching vibrations of NO<sub>2</sub> were observed at 1633 cm<sup>-1</sup> and 1286 cm<sup>-1</sup>. The peaks observed at 2878 cm<sup>-1</sup> and 983 cm<sup>-1</sup> were attributed to the stretching vibrations of C–H and C–O. The FT-IR spectrum of the triblock copolymer polyNIMMO-HTPB-polyNIMMO exhibited the same characteristic peaks as NIMMO at 2846 cm<sup>-1</sup>, 1634 cm<sup>-1</sup>, and 1281 cm<sup>-1</sup>; the peak at 1103 cm<sup>-1</sup> was attributed to the stretching vibration of C–O in the chain. Moreover, the strong absorbance band at 2916 cm<sup>-1</sup> was attributed to C–H in HTPB. All of these peaks confirm that the tri-block copolymer polyNIMMO-HTPB-polyNIMMO was successfully synthesized.

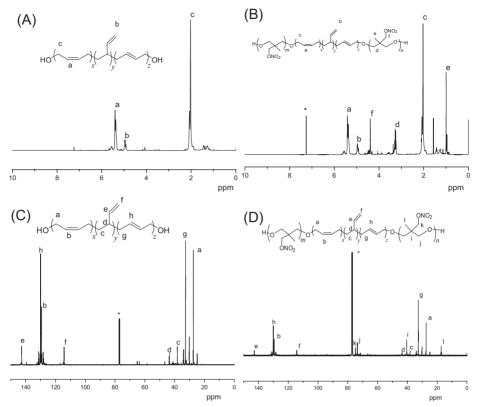


Figure 2. <sup>1</sup>H NMR spectra of (A) HTPB, (B) polyNIMMO-HTPBpolyNIMMO; <sup>13</sup>C NMR spectra of (C) HTPB, (D) polyNIMMO-HTPB-polyNIMMO

The structures of HTPB and polyNIMMO-HTPB-polyNIMMO were also characterized by <sup>1</sup>H NMR and <sup>13</sup>C NMR spectroscopy, as presented in Figure 2. As shown in Figure 2A, the signals observed at 2.02-2.07 ppm were attributed to the methylene protons (denoted c) of the main chain. The signals at 4.93-4.97 ppm were due to the terminal ethylene protons (denoted b) of the side chain. The signals at 5.36-5.40 ppm were attributed to the ethene protons (denoted a) of the main chain [23]. On the other hand, the <sup>1</sup>H NMR spectrum of polyNIMMO-HTPB-polyNIMMO exhibited the same characteristic signals as HTPB and polyNIMMO at 0.98 ppm (denoted e), 3.20-3.30 ppm (denoted d) and 4.39 ppm (denoted f), as shown in Figure 2B. The copolymerization reaction was also confirmed by the <sup>13</sup>C NMR spectra. As shown in Figure 2C, the resonances of the methylene carbons (denoted a, g, c) in the main chain were observed at

27.2 ppm, 32.4 ppm and 37.9 ppm, respectively. The resonances of the methine carbons (denoted d) in main chain, were observed at 43.2 ppm. Meanwhile, the resonances of the ethylene carbons in the main chain were observed at 129.1 ppm (denoted b) and 129.6 ppm (denoted h). The resonances of the carbons in the side chain were observed at 114.1 ppm (denoted f) and 142.2 ppm (denoted e). Moreover, the <sup>13</sup>C NMR spectrum of polyNIMMO-HTPB-polyNIMMO exhibited the same characteristic signals as HTPB and polyNIMMO, at 17.5 ppm (denoted l), 40.5 ppm (denoted i), 73.7 ppm (denoted j) and 74.9 ppm (denoted k), as shown in Figure 2D.

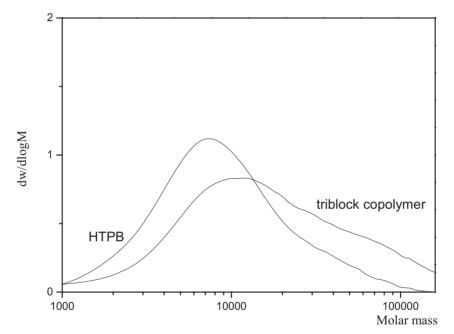
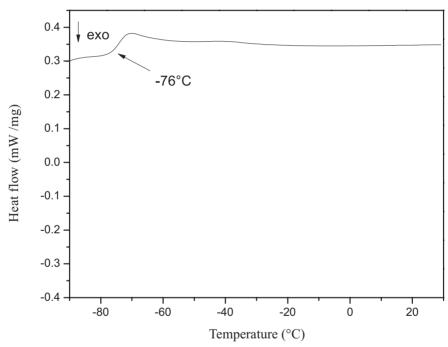


Figure 3. GPC curves of pure HTPB and polyNIMMO-HTPB-polyNIMMO

Figure 3 shows the GPC curves of pure HTPB and polyNIMMO-HTPBpolyNIMMO. It was observed that the synthesized copolymer had a relatively wide molecular weight distribution ( $M_w/M_n = 3.50$ ) and  $M_n = 9100$  g/mol. The average molecular weight of the triblock copolymer polyNIMMO-HTPBpolyNIMMO increased from 5900 g/mol ( $M_w/M_n = 2.25$ ) for HTPB to 9100 g/mol ( $M_w/M_n = 3.50$ ) after copolymerization. The GPC result was close to the theoretical molecular weight of polyNIMMO-HTPB-polyNIMMO (around 8832 g/mol). These results confirmed the successful synthesis of the triblock copolymer polyNIMMO-HTPB-polyNIMMO.

### 3.2 Properties of polyNIMMO-HTPB-polyNIMMO

Figure 4 shows the DSC glass transition temperature ( $T_g$ ) curve of polyNIMMO-HTPB-polyNIMMO. The polyNIMMO-HTPB-polyNIMMO triblock copolymer exhibited a very low glass transition temperature (-76 °C). The  $T_g$  value is much lower than that of polyNIMMO itself (-30 °C). The flexible groups of the HTPB block in the copolymer have reduced the  $T_g$  of polyNIMMO-HTPB-polyNIMMO to below that of polyNIMMO. Furthermore, the triblock copolymer has a single glass transition temperature. The single  $T_g$  of polyNIMMO-HTPB-polyNIMMO triblock copolymer indicates that there is compatibility between the polyNIMMO and HTPB blocks in the triblock copolymer.



**Figure 4.** DSC  $T_{g}$  curve of polyNIMMO-HTPB-polyNIMMO

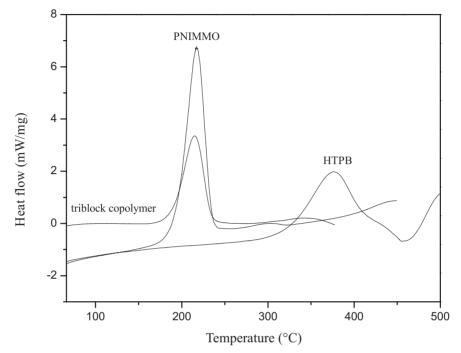


Figure 5. DSC curves of polyNIMMO, HTPB and the triblock copolymer

The thermal stability of energetic materials plays an important role in their preparation, processing, storage, and application. Hence, it is important to investigate the thermal decomposition behaviour for a potential energetic binder. In order to investigate the dependence of the copolymer structure on its thermal behaviour, DSC measurements were performed. Figure 5 shows the DSC curves of polyNIMMO, HTPB and the triblock copolymer. As may be seen, HTPB has certain advantage in terms of thermostability over the energetic polymers. The DSC curve of polyNIMMO-HTPB-polyNIMMO triblock copolymer is similar to the DSC curve of polyNIMMO. The degradation of polyNIMMO is initiated *via* the cleavage of the nitrate ester groups [24]. In polyNIMMO-HTPB-polyNIMMO triblock copolymer, an exothermic decomposition peak is observed around 215 °C, corresponding to the degradation of the polyNIMMO energetic segment.

# 4 Conclusions

Triblock copolymer polyNIMMO-HTPB-polyNIMMO was synthesized by cationic ring opening polymerization of NIMMO (3-nitratomethyl-3methyloxetane) in the presence of hydroxyl-terminated polybutadiene catalyzed by BF<sub>3</sub>·OEt<sub>2</sub>. The polymer was characterized by FT-IR, <sup>1</sup>H NMR, <sup>13</sup>C NMR spectroscopy, and GPC. The  $T_g$  value of polyNIMMO-HTPB-polyNIMMO triblock copolymer is much lower than that of polyNIMMO itself. DSC was used to investigate the thermal behaviour of the triblock copolymer and its exothermic decomposition peak was found to be at 215 °C. This energetic binder, based on HTPB and NIMMO, can be cured by curing agent N-100 and its mechanical properties can be better than polyNIMMO. All of these results indicated that the triblock copolymer polyNIMMO-HTPB-polyNIMMO might serve as a potential energetic propellant binder.

### Acknowledgements

This work was supported by the National Natural Science Foundation of China (Grant No. 51373159), and Science and Technology Program of Guangzhou, China (Grant No. 2016201604030043).

# References

- Krishanan, P. S. G.; Ayyaswamy, K.; Nayak, S. K. Hydroxy Terminated Polybutadiene: Chemical Modifications and Applications. J. Macromol. Sci. A 2013, 50: 128-138.
- [2] Ghorbani, M.; Bayat, Y. Synthesis and Characterization of Hydroxyl-terminated Triblock Copolymer of Poly(glycidyl nitrate-block-butadiene-block-glycidyl nitrate) as Potential Energetic Binder. *Polym. Sci. Ser. B*+ 2015, *57*: 654-658.
- [3] Rama, M. R.; Scariah, K. J.; Varghese, A.; Naik, P. V.; Swamy, K. N.; Sastri, K. S. Evaluation of Criteria for Blending Hydroxy Terminated Polybutadiene (HTPB) Polymers Based on Viscosity Build-up and Mechanical Properties of Gumstock. *Eur. Polym. J.* 2000, *36*: 1645-1651.
- [4] Cauty, F.; Fabignon, Y.; Erades, C. New Active Binder-based Propellants: a Comparison with Classical Composite AP/HTPB Propellants. *Int. J. Energ. Mater. Chem. Prop.* 2013, 12: 1-13.
- [5] Vasudevan, V.; Sundararajan, G. Synthesis of GAP-PB-GAP Triblock Copolymer and Application as Modifierin AP/HTPB Composite Propellant. *Propellants Explos. Pyrotech.* **1999**, *24*: 295-300.
- [6] Zheng, N.; Jie, S. Y.; Li, B. G. Synthesis, Chemical Modifications and Applications

of Hydroxyl-terminated Polybutadiene. Prog. Chem. 2016, 28: 665-672.

- [7] Vadhe, P. P.; Pawar, R. B.; Sinha, R. K.; Asthana, S. N.; Subhananda, R. A. Cast Aluminized Explosives (Review). *Combust. Explo., Shock Waves* 2008, 44: 461-477.
- [8] Yan, Q.-L.; Zeman, S.; Elbeih, A. Recent Advances in Thermal Analysis and Stability Evaluation of Insensitive Plastic Bonded Explosives (PBXs). *Thermochim. Acta* 2012, 537: 1-12.
- [9] Hailu, K.; Guthausen, G.; Becker, W.; Konig, A.; Bendfeld, A.; Geissler, E. In-situ Characterization of the Cure Reaction of HTPB and IPDI by Simultaneous NMR and IR Measurements. *Polym. Test* **2010**, *29*: 513-519.
- [10] Rath, S. K.; Suryavansi, U. G.; Patri, M. Polyurethane Sealant Based on Hydroxy Terminated Polybutadiene (HTPB) Capped with Isophorone Di-isocyanate (IPDI). *J. Polym. Mater.* 2008, 25: 85-92.
- [11] Villar, L. D.; Cicaglioni, T.; Diniz, M. F.; Takahashi, M. F. K.; Rezende, L. C. Thermal Aging of HTPB/IPDI-based Polyurethane as a Function of NCO/OH Ratio. *Mater. Res-Ibero-Am. J.* 2011, 14: 372-375.
- [12] Gaur, B.; Lochab, B.; Choudhary, V.; Varma, I. K. Azido Polymers-Energetic Binders for Solid Rocket Propellants. J. Macromol. Sci.-Polym. Rev. 2003, 43: 505-545.
- [13] Reshmi, S.; Vijayalakshmi, K. P.; Sadhana, R.; George, B. K.; Arunan, E.; Nair, C. P. R. Inter Molecular Azide–Diisocyanate Coupling: New Insights for Energetic Solid Propellants. *RSC Adv.* 2015, *5*: 50478-50482.
- [14] Badgujar, D. M.; Talawar, M. B.; Asthana, S. N.; Mahulikar, P. P. Advances in Science and Technology of Modern Energetic Materials: an Overview. *J. Hazard. Mater.* 2008, 151: 289-305.
- [15] Desai, H. J.; Cunliffe, A. V.; Hamid, J.; Honey, P. J.; Stewart, M. J. Synthesis and Characterization of α,ω-Hydroxy and Nitrato Telechelic Oligomers of 3,3-(Nitratomethyl)methyloxetane (NIMMO) and Glycidyl Nitrate (GLYN). *Polymer* **1996**, *37*: 3461-3469.
- [16] Kimura, E.; Oyumi, Y. Characterization of BAMO/NIMMO Copolymers. Propellants Explos. Pyrotech. 1994, 19: 270-275.
- [17] Bhowmik, D.; Sadavarte, V. S.; Pande, S. M.; Saraswat, B. S. An Energetic Binder for the Formulation of Advanced Solid Rocket Propellants. *Cent. Eur. J. Energ. Mater.* 2015, 12(1): 145-158.
- [18] Subramanian, K. Hydroxyl-terminated Poly(azidomethylethylene oxide-bbutadiene-b-azidomethylethylene oxide) – Synthesis, Characterization and its Potential as a Propellant Binder. *Eur. Polym. J.* **1999**, *35*: 1403-1411.
- [19] Abrishami, F.; Zohari, N.; Zeynali, V. Synthesis and Characterization of Poly(glycidyl nitrate-*block*-caprolactone-*block*-glycidyl nitrate) (PGN-PCL-PGN) Tri-Block Copolymer as a Novel Energetic Binder. *Propellants Explos. Pyrotech.* 2017, 42: 1-6.
- [20] Mohan, Y. M.; Raju, M. P.; Raju, K. M. Synthesis and Characterization of GAP-PEG Copolymers. Int. J. Polym. Mater. 2005, 54: 651-666.

- [21] Mo, H. C.; Gan, X. X. Synthesis and Properties of Energetic Binder PNIMMO. *Chinese Journal of Explosives and Propellants* **2006**, *29*: 58-60.
- [22] Francis, A. U.; Venkatachalam, S.; Kanakavel, M.; Ravindran, V.; Ninan, K. N. Structural Characterization of Hydroxyl Terminated Polyepichlorohydrin Obtained Using Boron Trifluoride Etherate and Stannic Chloride as Initiators. *Eur. Polym.* J. 2013, 39: 831.
- [23] Xu, M. H.; Ge, Z. X.; Lu, X. M.; Mo, H. C.; Ji, Y. P.; Hu, H. M. Fluorinated Glycidyl Azide Polymers as Potential Energetic Binders. *RSC Adv.* 2017, 7: 47271-47278.
- [24] Yan, Q.-L.; Cohen, A.; Chinnam, A. K.; Petrutik, N.; Shlomovich, A.; Burstein, L.; Gozin, M. Layered 2D Triaminoguanidine-Glyoxal Polymer and Its Transition Metal Complexes, as Novel Insensitive Energetic Nanomaterials. *J. Mater. Chem.* A 2016, 4: 18401-18408.

Received: January 3, 2018 Revised: May 8, 2018 First published online: September 21, 2018